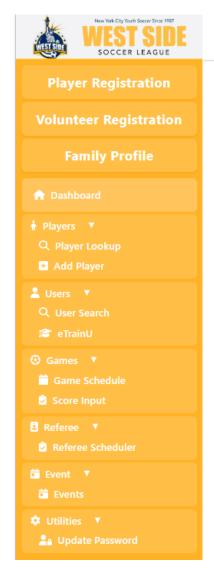
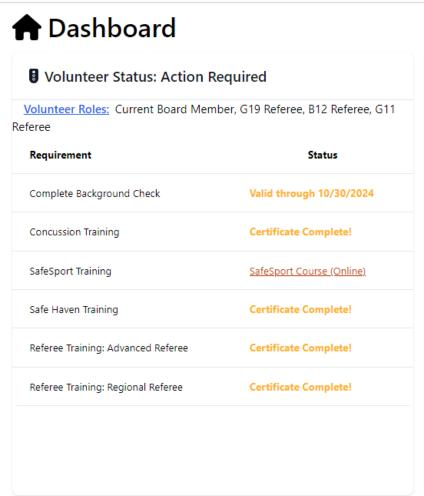
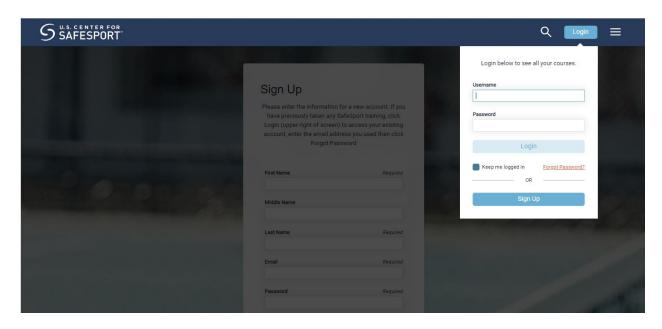
- 1) Go to WSSL.org
- 2) Click on Login and go to your WSSL / InLeague dashboard:





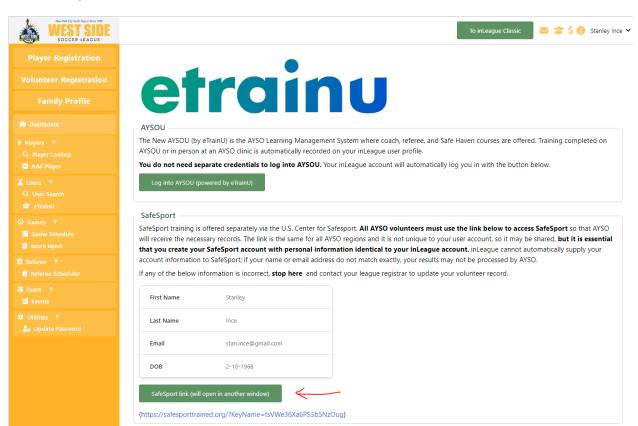
- 3) Notice any certifications that are flagged as in need of renewal. In the screenshot above, **SafeSport** is flagged. Note that Concussion, Safe Haven, and Referee training courses are good for life, although you can retake them if you would like a refresher!
- 4) Sign up or login to SafeSport



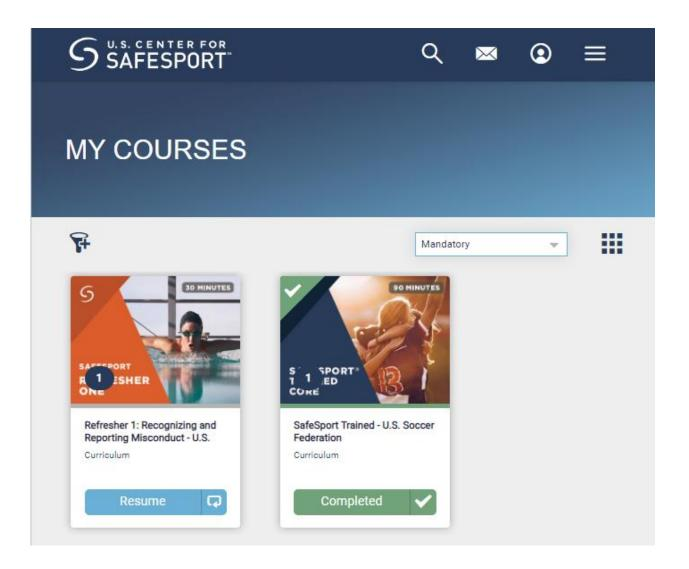
You can also access SafeSport via the mortar board (graduation hat) symbol:



Which takes you to this screen:



5) Check what courses you are Enrolled in by selecting My Courses from the menu (three lines at top right):



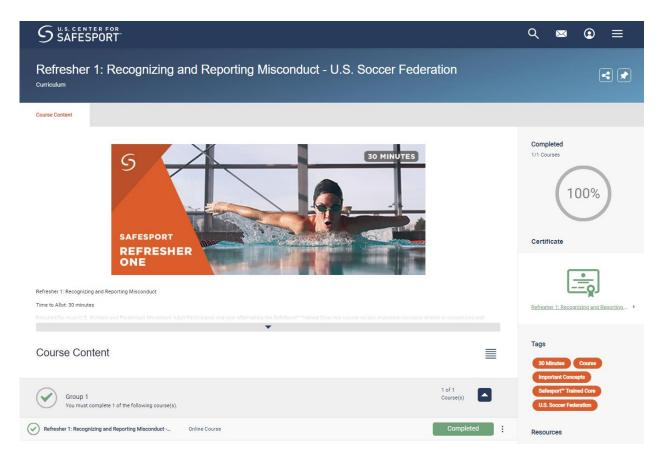
6) If you have already completed SafeSport in a previous season/year, you can activate your SafeSport certificate for the current year by completing the course called "Refresher 1: Recognizing and Reporting Misconduct - U.S. Soccer Federation".

The description says:

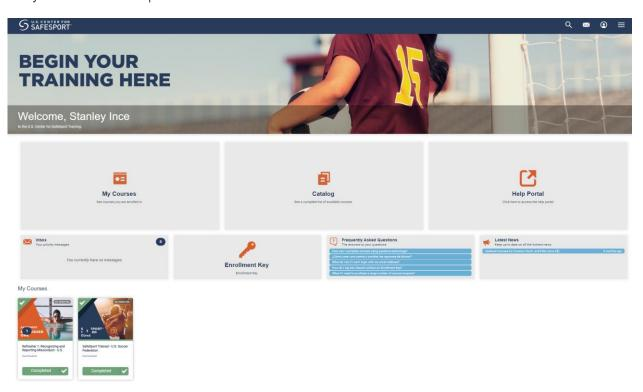
## Refresher 1: Recognizing and Reporting Misconduct

Time to Allot: 30 minutes

- Required for most U.S. Olympic and Paralympic Movement Adult Participants one year after taking the SafeSport™ Trained Core, this course recaps important concepts related to recognizing and preventing misconduct in sport, as well as mandatory reporting requirements.
- 7) Once completed, the Refresher course will show as Completed:

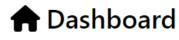


And your Dashboard will update:



8) Your profile in WSSL / InLeague should update within about one hour, but please allow 24 hours before escalating.





Volunteer Status: Complete!

Volunteer Roles: Current Board Member, G19 Referee, B12 Referee, G11
Referee

Requirement Status

Complete Background Check Valid through 10/30/2024

Concussion Training Certificate Complete!

SafeSport Training Certificate Valid through 11/30/24

Safe Haven Training Certificate Complete!